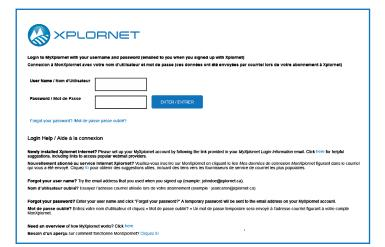
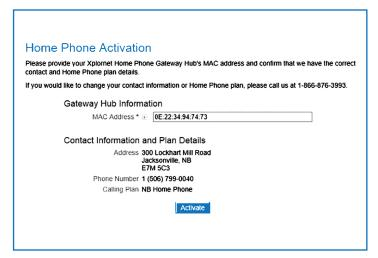
Welcome to Xplornet Home Phone!

Haven't completed the activation process yet?

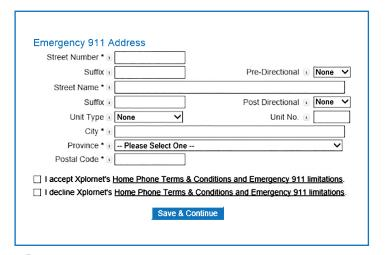
The 3 easy steps below will guide you through how to confirm your account information so you can start using your new Home Phone service.



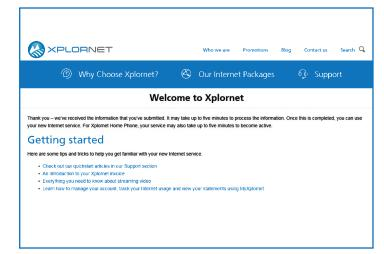
Go to www.myxplornet.com and enter your User Name and Password to login.



3 Enter your Xplornet Hub MAC address (located on the back of the device), review your plan details and click **Activate**.



2 Enter your Emergency 911 address, review Terms & Conditions (linked), and click the box to accept. Then click **Save & Continue**.



Your Xplornet Home Phone service is now ready for you to use!

If you have any questions or need help, please give us a call anytime.

Xplornet Customer Care 1-866-876-3993

